Institut für Telekommunikationssysteme Technische Universität Berlin

# communications and Matrix Integrals

Giusi Alfano<sup>a</sup> alfano@tu-berlin.de

December 15, 2018

XIV Brunel-Bielefeld Workshop on RMT

#### Content




#### Introduction

Multiantenna Wireless ChanneMultiantenna Wireless Channe Multiantenna Wireless Channerobabilitl137y.944 -11.955 Td [(Multiantenna)-Multiantenna Wireless ChanneMultiantenna Wireless Channe Multiantenna Wireless ChanneIntroductionIntroductionIntroduction

## An instantiation of Multi-input Multi-output Wireless link





#### Multiantenna Wireless Channels



The input-output relationship on a multiantenna point-to-point radio channel fed with common transmit signal-to-noise ratio (SNR), a ected by thermal (AWG) Noise can be written as

$$y = {p - Hx + z}; (1)$$

Above, y is the output vector, i.e. the noisy and litered version of the transmitted input vector x. z represents the AWGN on the receive antenna array, while the generic entry  $h_{i:j}$  of the matrix H denotes the channel gain from the j-th transmit antenna to the i-th receive antenna.

#### Multiantenna Wireless Channels



Multiple Input Multiple Output (MIMO) System.

#### Information content



#### **Mutual Information**

A channel like (1) is characterized by an information ow (measured in bit/s) given by the so-called mutual information

$$I() = h(x) \quad h(xjy) = h(y) \quad h(yjx);$$
 (2)

between the input and the output vectors.

#### Di erential entropy and conditional entropy

In (2),

$$h(x) = E_x[\log p(x)]; \tag{3}$$

while

$$h(xjy) = E_{(x,y)}[\log p(xjy)]:$$
 (4)

## Gaussian Environment



Mutual Information with Gaussian Input and Noise

## Coding Theorem



Error-free (i.e. with vanishing error probability) communication can take place at any speed below a characteristic value, depending on the channel structure/statistics, and denoted as **channel capacity**if the

## Error Exponent



#### Bounding the Error Probability

The average error probability achievable with maximum likelihood decoding can be bounded as

$$P_{\rm e}$$
  $K \exp \left( n_{\rm b} n_{\rm c} E(p; R; n_{\rm c}) \right);$ 

if the realization of H stays  $\,$  xed over  $n_{\rm C}$  channel uses; in this case the input-output relationship over a single code block of length  $n_{\rm D}$  reads as

$$Y = {}^{p} - HX + Z$$



## Error Exponent for MIMO

Ε

## Error Exponent related metrics



#### Cuto Rate

$$R_0 = \frac{\log E_C}{n_C} j_{r=0; r=1}$$

#### Channel Capacity

$$C = @ E_{c}j_{r=0; =0} = E[I()]$$

#### Considerations

Error exponent(s) evaluation requires on one hand explicit expressions for the input, the output and the transition densities; on the other hand,


## Working assumptions



### Input Density

$$p_X(X)$$
 / exp  $\frac{kXk^2}{}$  ;

with uniform power allocation across transmit antennas.



## Unitarily invariant channel



For a block-fading channel, fed by a Gaussian input with uniform power allocation, the RCEE related to an observation window of  $n_{\rm b}$  independent fading blocks of  $n_{\rm c}$  channel uses each, can be expressed as

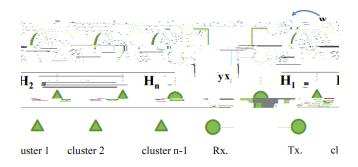
$$Z = E_c / p(j) j I + j^{n_c} d ; \qquad (11)$$

where  $H^yH = UU^y$ .

Let us conclude by making an explicit assumption on

## MIMO multiple-clustered scattering





## MIMO multiple-clustered scattering



- Objects of noticeable size or groups of objects can be seen as sources of dominant contributions in the multipath fading process.
- The presence of cluster of dominant scatterers inherently assimilates the channel model, to a cascade of systems.
- The overall impact of multiple-clusters of scatterers is suitably modeled via a product of (independent) Ginibre matrices

$$H = G_n ::: G_2G_1 : \tag{12}$$

Spatial correlation at either ends of the link and the presence of LOS paths makes the model more involved, though it should be taken into account (not reported here, but spectral properties in presence of correlation have been derived by Kuijlaars-Stivigny (2014) and Wei (2015)).

## Error Exponent with Multiple Scattering



For a block-fading channel with progressive scattering, the RCEE is given by (6) where

$$E / Z = \frac{(1 pr)(1 + )}{p}$$
 : (13)

## Open Problems



- Error Exponents expressions depend on coding scheme, and channel state availability;
- If the receiver is not informed, p(YjX) appears (and it is not Gaussian in general);
- For H non unitarily invariant, the expression is more involved;
- A more general expression of EE corresponding to a **realistic** channel dynamic is to be provided.
- 10.1109/TIT.2018.2803046



Thank you!